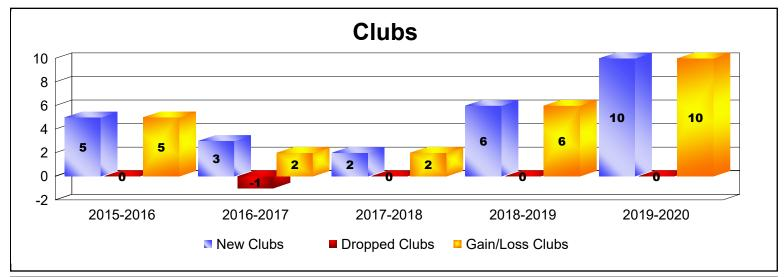
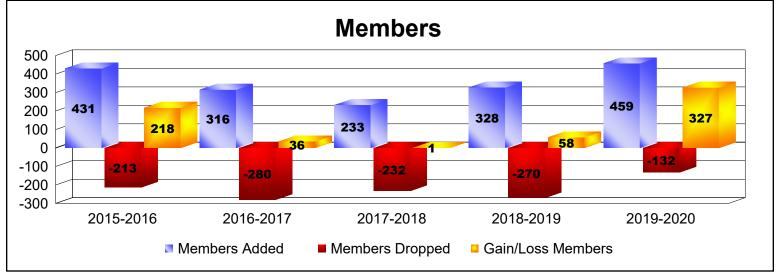
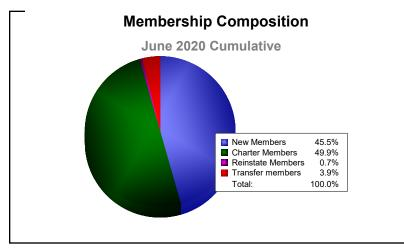
District E 2

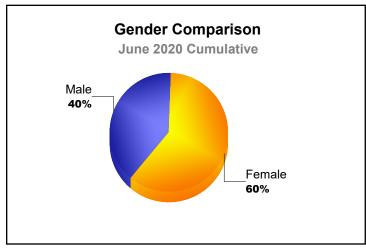
As of June 2020 Cumulative

Year	New Clubs	Dropped Clubs	Gain/ Loss Clubs	New Members	Charter Members	Reinstate Members	Transfer Members	Total Member Added	Total Members Dropped	Gain/ Loss Members
2015-2016	5	0	5	284	126	15	6	431	-213	218
2016-2017	3	-1	2	214	78	9	15	316	-280	36
2017-2018	2	0	2	143	70	15	5	233	-232	1
2018-2019	6	0	6	153	160	5	10	328	-270	58
2019-2020	10	0	10	209	229	3	18	459	-132	327
Average	5	0	5	201	133	9	11	353	-225	128









MBR0065 Page 1 of 1 7/7/2020 3:39:35AM